



# Ranger combines old-fashioned service with state of the art technology...

In 1988, with a passion for innovation and service, Ranger began to build equipment for commercial vehicles.

Now with locations in Rochester, NY, San Francisco, CA and Montreal, Canada, and a strong network of dealers across North America, Ranger Design services all trades and the same values still drive the company today.

In our modern fast-paced world, Ranger combines old-fashioned service with state of the art technology

to bring you consistent quality and strength to meet the toughest demands. This is why more Tradesmen and Fleets across the nation are turning to Ranger solutions for shelving units, storage systems, partitions and ladder racks to address their unique needs.

CONTACT US TODAY AND EXPERIENCE THE RANGER DIFFERENCE FOR YOURSELF!

## // ROCHESTER, NY MANUFACTURING PLANT



## **"SAN FRANCISCO,** CA SALES OFFICE

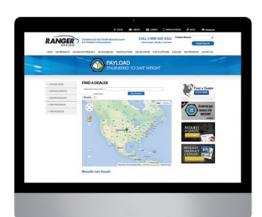


## // MONTREAL, CANADA MANUFACTURING PLANT



RANGER HAS OVER

DISTRIBUTORS ACROSS THE CONTINENT



VISIT

RANGERDESIGN.COM

TO FIND A DEALER

NEAR YOU!

## TABLE OF CONTENTS

## **PACKAGES**



8-11

*22-25* 

**//**Contractor




//Service/ Locksmith



**//**Electrical / Telecom

18-21



//HVAC/ Plumbing



// Delivery




26-29

31

12-17

## **PRODUCTS**



**//**Partitions



**//**Shelving



**//**Accessories

32-34



"HELPING MOBILE TECHNICIANS WORK MORE EFFECTIVELY BY PROVIDING ORGANIZED STORAGE SOLUTIONS"



**//Ladder** Racks

*35* 

## WHY & HOW

## **QUICKSHIP**

RANGER DESIGN PROVIDES THE POWER OF **24-HOUR SHIPPING**  To get you on the road to success faster than ever! Ranger *Quickship* guarantees that all Metris packages ordered with the *Quickship* service will ship within 24 hours if ordered before 1PM EST. Visit our website www.rangerquickship.com for ordering details or contact one of our Customer Service representatives at cs@rangerdesign.com or call Toll-Free at 1 (800) 565-5321



We are pleased to offer efficient, personalized service. At Ranger you can be sure of speaking to one of our professionals every time you call. Our dedicated team of friendly representatives is always ready to help you out with any questions or requests you may have!

N.B. Products listed in this catalog will be available on *Quickship* as of October 1<sup>st</sup>, 2015, unless otherwise specified.

## **TOUGH**



Quality is what drives us at Ranger and it's what keeps van fleets performing at peak efficiency. Your team needs to be sure that their equipment is going to stay on the job, week in and week out, year after year.

We engineer "tough" into each component of each van package ensuring durability as well as perfect fit and finish. We've also crash-tested products to prove them for driver safety and structural integrity.



## QUIET

A PEACEFUL RIDE WITH NO RATTLES

Tough enough for your biggest jobs and quiet enough for a peaceful ride, the quality of Ranger equipment proves itself over and over again.

Our shelving and partitions have consistently proven to be significantly quieter than any other upfits in the marketplace.



## **PAYLOAD**

ENGINEERED TO SAVE WEIGHT Ranger Design understands the challenges that the modern fleet manager faces. Whether it's a need to reduce the fuel bill, downsize vehicles without downsizing what you need to carry or simply trying to reduce your carbon footprint, Ranger's innovative storage designs can help.



## PRODUCT LINE COMPARISON



RANGER FLEETLINE AND PROLINE PRODUCT GROUPS ENSURE THAT FLEETS OF ANY SIZE HAVE THE BEST EQUIPMENT TO FIT THEIR BUDGET, TRADE OR FUEL SAVING TARGETS.



# RANGER

### WHY BUY FLEETLINE?

You have a tight budget. You want better quality and price than other steel products on the market.

### WHY BUY PROLINE?

You want the toughest, quietest product on the market. You need to optimize payload without sacrificing quality.

## **PRODUCTS**

- Shelving
- Partitions
- Drawers
- Accessories

- Shelving
- Partitions
- Drawers
- Accessories
- Ladder Racks

## PRIMARY MATERIAL

Steel

Aluminum

## **BENEFITS**

- Tough
- Low cost
- Quiet

- Toughest
- Lightweight
- Quiet

## WARRANTY

3 years

• 10 years

**NOTE:** Throughout the catalog **FLEETLINE** products are depicted with **YELLOW** and **PROLINE** products with **BLUE**.

## HOW TO BUY

## IN FIVE EASY STEPS

QUICKLY CONFIGURE
THE PERFECT COMMERCIAL
VAN UPFIT PACKAGE
FOR YOUR TOUGHEST JOBS.

### **NEED IMMEDIATE ASSISTANCE?**

Call toll-free 1 (800) 565-5321 now and a live Ranger customer support agent will answer in two (2) rings or less to help you configure and quote the perfect upfit package for your needs!



## Select Vehicle

Identify your exact model of commercial van and layout guide.



## Configure Package

Choose a perfect fit of tradesman package to organize your tools and increase your efficiency.



### Add Accessories PAGE 33

Customize with accessories for the perfect fit.



### Pick Partition PAGE 30

Choose one of our crash-tested partitions for optimal safety.

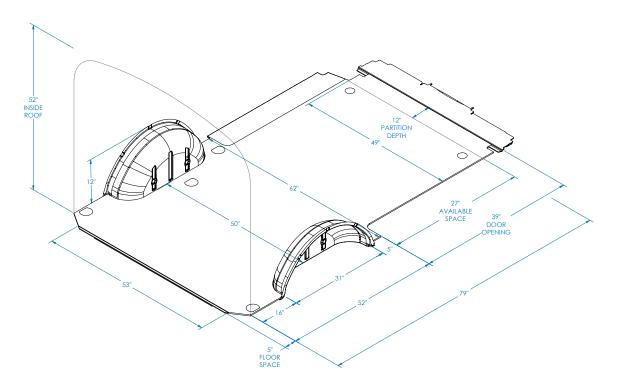


## Choose Ladder Rack PAGE 35

Select a tough aerodynamic, aluminum ladder rack.

## **LAYOUT** GUIDE

### **// 126" WHEEL BASE**



## **CUSTOMER** SERVICE



# **WORLD CLASS**CUSTOMER SERVICE

1-800-565-5321

7 A.M. – 8 P.M. EST

### **REAL PEOPLE, READY TO ANSWER IN 2 RINGS OR LESS\***

We are pleased to offer efficient, personalized service and to answer all questions regarding:

- Pricing/Quoting
- Consultation

- Product specifications
- > Returns / Restocking

- Product install
- Shipment status
- Warranty claims
- Vehicle specifications

- Order status
- New product availability

<sup>\*</sup> Call customer service and the phone will be answered in 2 rings or less. Yes, a real, live person working in one of our offices in North America is available to answer your questions. No automated attendant. No complicated phone tree and offshore service. Call us to experience the difference.





## CONTRACTOR PACKAGES



- Steel
- Durable and Affordable
- 3 Year Warranty

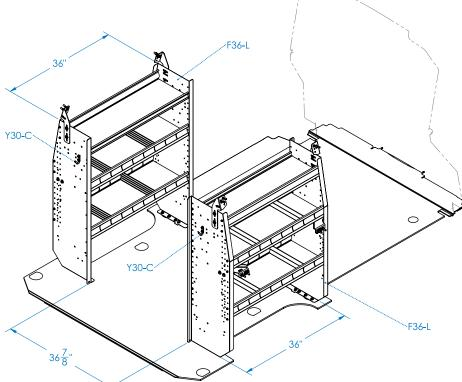
## Z10-M0



// 72 lbs

// Shelf Height: 46"

The Base package is designed to fit in a Metris with dual sliding doors.





Z10-M0 BASE CONTRACTOR PACKAGE 72 lbs

2 **F36-L** Shelf unit, 36" L.

Y30-C Small hook

ADD YOUR ACCESSORIES

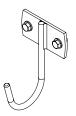
PAGE 32

PICK YOUR PARTITION

PAGE 30 CHOOSE YOUR

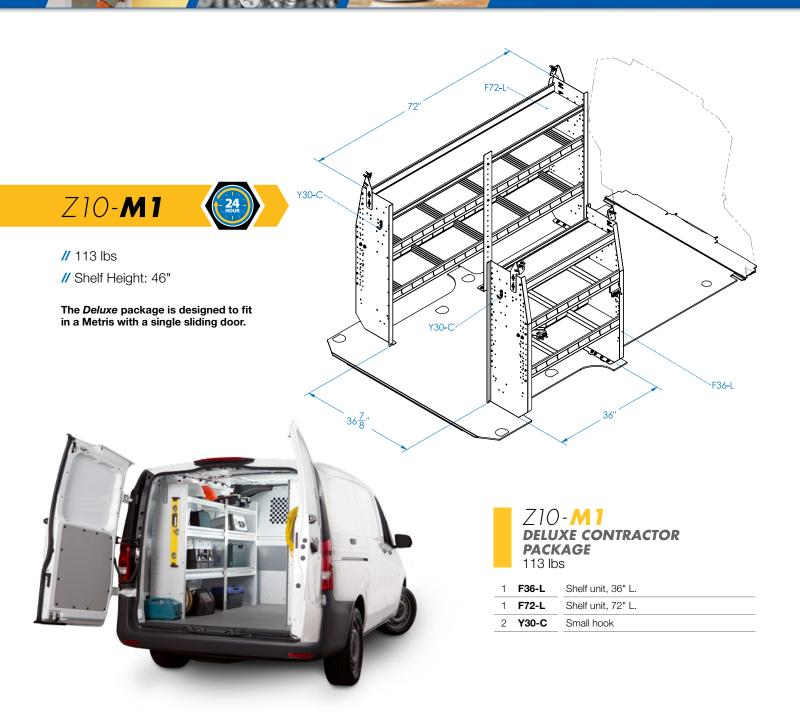
LADDER RACK

PAGE 35









## GET MORE OUT OF YOUR WORK VAN

Ranger packages are designed specifically with your trade in mind. Our aim is to ensure that your most frequently used tools and equipment are well within reach. Do you see a way that we can improve our packages? We appreciate your feedback!

Contact our customer service team at 1-800-565-5321.







## SERVICE/LOCKSMITH PACKAGES



- Steel
- Durable and Affordable
- 3 Year Warranty

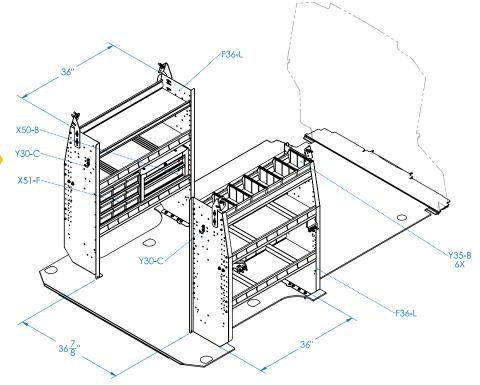
## Z16-M0



// 95 lbs

// Shelf Height: 46"

The Base package is designed to fit in a Metris with dual sliding doors.





### Z16-MO BASE SERVICE/LOCKSMITH PACKAGE 95 lbs

2	F36-L	Shelf unit, 36" L.			
1	2 Drawer unit, compact, Fleetline				
1	X51-F	9 Drawer unit, Fleetline			
2	Y30-C	Small hook			
6	Y35-B	Stacking bin, medium			

## RANGER 9 DRAWER CABINET

**X51-F** The new steel 9-drawer cabinet will fit any package or upfit

- Very strong
- · Affordably priced
- · Easily installs side by side or stacked vertically



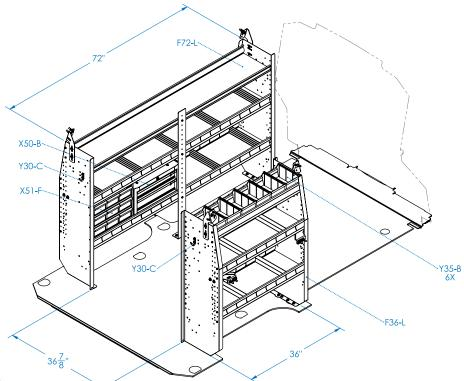




// 164 lbs

// Shelf Height: 46"

The *Deluxe* package is designed to fit in a Metris with a single sliding door.





# Z16-M1 DELUXE SERVICE/LOCKSMITH PACKAGE 164 lbs

1	F36-L	Shelf unit, 36" L.
1	F72-L	Shelf unit, 72" L.
1	X50-B	2 Drawer unit, compact, Fleetline
1	X51-F	9 Drawer unit, Fleetline
2	Y30-C	Small hook
6	Y35-B	Stacking bin, medium

ADD YOUR ACCESSORIES



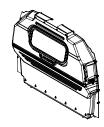
PICK YOUR PARTITION



CHOOSE YOUR
LADDER RACK

PAGE 35







## SERVICE/LOCKSMITH PACKAGES



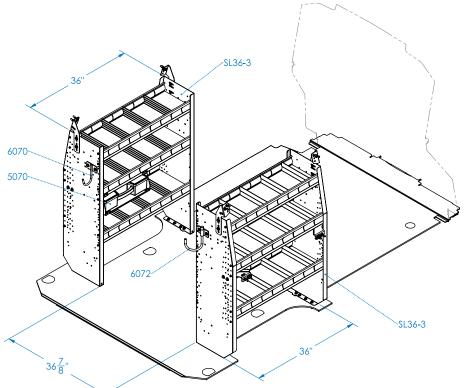
- Aluminum
- Durable and lightweight
- 10 Year Warranty

## M016



- // 93 lbs
- // Shelf Height: 46"

The Base package is designed to fit in a Metris with dual sliding doors.







1	5070	Partskeeper case with shelf mount holder
1	6070	Large hook, fixed
1	6072	Large hook, swivel
2	SL36-3	Shelf unit, 36" L.

ADD YOUR ACCESSORIES

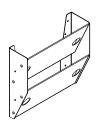


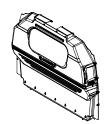
PICK YOUR
PARTITION



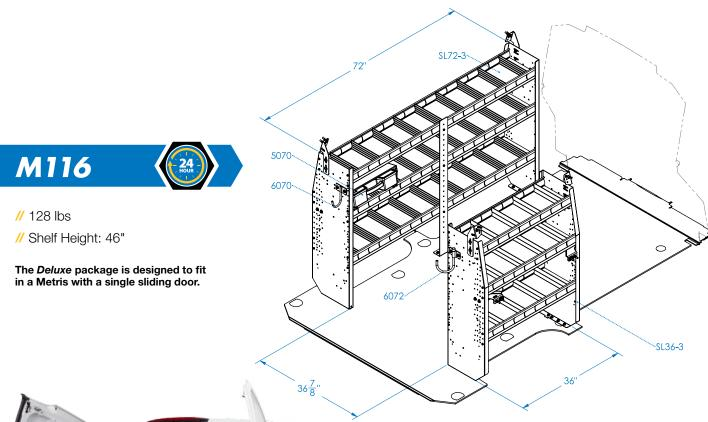














# M116 DELUXE SERVICE/LOCKSMITH PACKAGE 128 lbs

1 5070 Partskeeper case with shelf mount holder
1 6070 Large hook, fixed
1 6072 Large hook, swivel
1 \$L36-3 Shelf unit, 36" L.
1 \$L72-3 Shelf unit, 72" L.

## RANGER PARTSKEEPER

The Ranger Partskeeper helps the mobile technician to take small parts anywhere on the job site and save return trips to the van. Removable bins included.







## ELECTRICAL/TELECOM PACKAGES



- Aluminum
- Durable and lightweight
- 10 Year Warranty

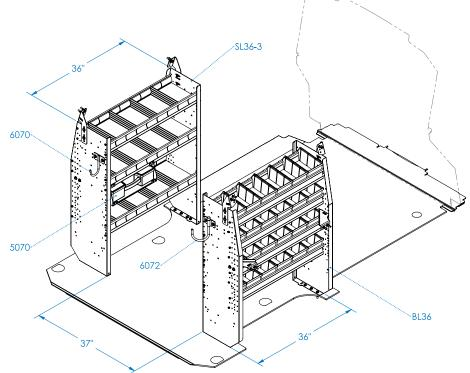
## M011



// 111 lbs

// Shelf Height: 46"

The Base package is designed to fit in a Metris with dual sliding doors.





# MO11 BASE ELECTRICAL/TELECOM PACKAGE 111 lbs

1	5070	Partskeeper case with shelf mount holder
1	6070	Large hook, fixed
1	6072	Large hook, swivel
1	BL36	Bin unit, 36" L.
1	SL36-3	Shelf unit, 36" L.
	3L30-3	Shell drift, 30° L.

## RANGER BINS

Ranger bins ensure complete organization on the jobsite or on the go.



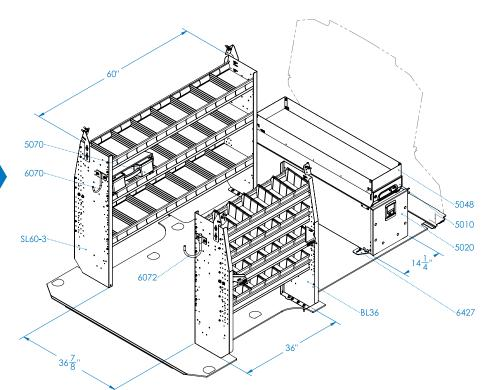


# M111



- // 230 lbs
- // Shelf Height: 46"

The *Deluxe* package is designed to fit in a Metris with a single sliding door.







1	5010	Partslider drawer
1	5020	Tool drawer
1	5048	Top edge for partslider drawer
1	5070	Partskeeper case with shelf mount holder
1	6070	Large hook, fixed
1	6072	Large hook, swivel
1	BL36	Bin unit, 36" L.
1	SL60-3	Shelf unit, 60" L.
1	6427	5020 Tool drawer install kit

ADD YOUR
ACCESSORIES

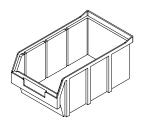


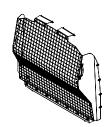
PICK YOUR PARTITION

















## HVAC/PLUMBING PACKAGES



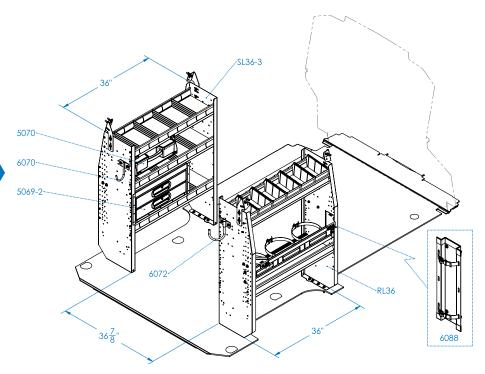
- Aluminum
- Durable and lightweight
- 10 Year Warranty

## M012



- // 126 lbs
- // Shelf Height: 46"

The Base package is designed to fit in a Metris with dual sliding doors.







1	5069-2	Drawer cabinet
1	5070	Partskeeper case with shelf mount holder
1	6070	Large hook, fixed
1	6072	Large hook, swivel
1	6088	Large bottle/tank holder
1	RL36	Refrigerant unit, 36" L.
1	SL36-3	Shelf unit, 36" L.





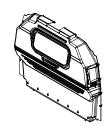
PICK YOUR PARTITION













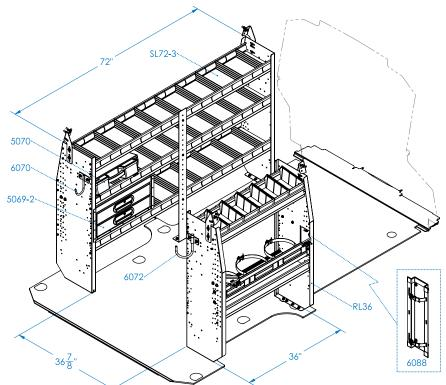
## M112



// 160 lbs

// Shelf Height: 46"

The *Deluxe* package is designed to fit in a Metris with a single sliding door.







1	5069-2	Drawer cabinet
1	5070	Partskeeper case with shelf mount holder
1	6070	Large hook, fixed
1	6072	Large hook, swivel
1	6088	Large bottle/tank holder
1	RL36	Refrigerant unit, 36" L.
1	SL72-3	Shelf unit, 72" L.

## RANGER DRAWER CABINET

The Ranger drawer cabinet features:

- · Ball bearing drawer slides
- Concealed double latch per drawer with braided stainless steel cable pull
- 1/8" rubber mat in each drawer and four dividers per drawer.
- Locking bar allows padlocking of all compartments simultaneously.
- · Each drawer has a 150 lbs weight capacity.







## **DELIVERY** PACKAGES



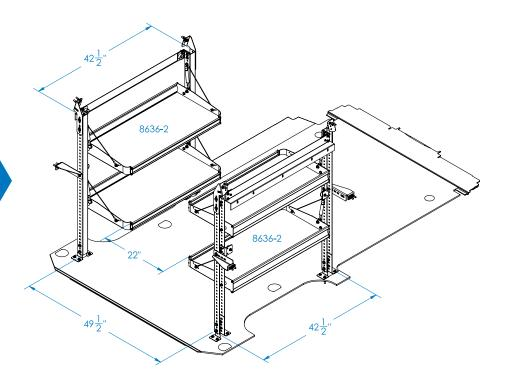
- Aluminum
- Durable and lightweight
- 10 Year Warranty

## M019



- // 91 lbs
- // Shelf Height: 50.5"
- // Shelf Depth: 21"

The Base package is designed to fit in a Metris with dual sliding doors.







2 **8636-2** Fold-Away Shelving Unit, 36"

ADD YOUR ACCESSORIES

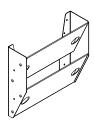


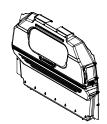
PICK YOUR PARTITION











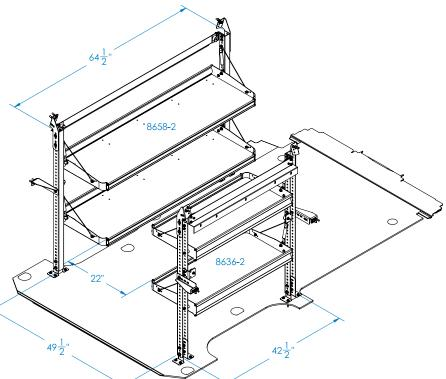


## M119



- // 96 lbs
- // Shelf Height: 50.5"
- // Shelf Depth: 21"

This package WILL NOT WORK in a Metris with dual sliding doors.







1 8636-2 Fold-Away Shelving Unit, 36"

1 **8658-2** Fold-Away Shelving Unit, 58"

## RANGER COMPOSITE PARTITIONS

The All New Ranger Composite Partition, delivering the ultimate rattle free ride.



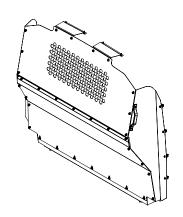
## CHOOSE YOUR PARTITION

MOST **POPULAR** 

## **CONTOURED PARTITION**

PERFORATED WINDOW

	<b>\Delta</b>	<b>(</b>	23
C10-MM	62 lbs	1 hr	Yes



### LATE AVAILABILITY







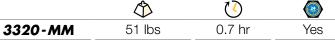


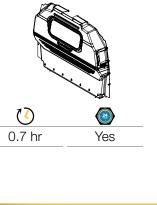
	$\Diamond$	<b>(</b>	22
C13-MM	49 lbs	0.7 hr	Yes



















**WEIGHT CAPACITY** 



**WEIGHT** 

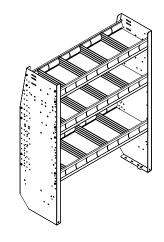
## CHOOSE YOUR SHELVING

### MOST POPULAR

## CONTOURED SHELF UNIT

3 DIVIDED SHELVES Aluminum

	$\Diamond$	$\Box$	$\leftrightarrow$	<b>2</b>
SL36-3	44 lbs	36"W × 46"H	11", 13", 13"	Yes
SL48-3	53 lbs	48"W × 46"H	11", 13", 13"	No
SL60-3	62 lbs	60"W × 46"H	11", 13", 13"	Yes
SL72-3	73 lbs	72"W × 46"H	11", 13", 13"	Yes



## CONTOURED SHELF UNIT

4 OPEN SHELVES Steel



CONTOURED
SHELF UNIT
1 OPEN & 2 DIVIDED SHELVES
Steel



	$\Diamond$	口	$\leftrightarrow$	
L36-L	51 lbs	36"W × 46"H	11", 12", 13", 13"	Yes
L48-L	59 lbs	48"W × 46"H	11", 12", 13", 13"	Yes
L60-L	66 lbs	60"W × 46"H	11", 12", 13", 13"	Yes
L72-L	76 lbs	72"W × 46"H	11", 12", 13", 13"	Yes

	$\Diamond$	口	$\leftrightarrow$	<b>24</b>
F36-L	46 lbs	36"W × 46"H	11", 13", 13"	Yes
F48-L	52 lbs	48"W × 46"H	11", 13", 13"	No
F60-L	59 lbs	60"W × 46"H	11", 13", 13"	No
F72-L	67 lbs	72"W × 46"H	11", 13", 13"	Yes

## CONTOURED SHELF UNIT

1 WITH BINS & 2 DIVIDED SHELVES Steel



No	

CONTOURED
<b>BIN UNIT</b>
4 SHELVES WITH BINS
Aluminum



	$\Phi$	L	$\leftrightarrow$	3	
BL36	62 lbs	36"W × 46"H	14"	24 (md)	Yes
BL48	76 lbs	48"W × 46"H	14"	32 (md)	Yes
BL60	91 lbs	60"W × 46"H	14"	40 (md)	Yes

### ⇕ Д $\leftrightarrow$ H36-L 58 lbs 36"W × 46"H 11", 13", 13" H48-L 68 lbs 48"W × 46"H 11", 13", 13" No H60-L 60"W × 46"H 11", 13", 13" 79 lbs No H72-L 91 lbs 72"W × 46"H 11", 13", 13" No

36"W × 46"H

## CONTOURED REFRIGERANT BIN UNIT

1 WITH BINS & 1 SHELF Aluminum



6 (md)	Yes

## FOLD-AWAY SHELVING UNIT



	$\Diamond$	$\Box$	$\leftrightarrow$	
8636-2	46 lbs	43"W × 50.5"H	21"	Yes
8658-2	50 lbs	65"W × 50.5"H	21"	Yes

Can accomodate 3 bottles

**RL36** 

38 lbs





14"





## CHOOSE YOUR ACCESSORIES

## **DRAWERS**

# • 5048

### **TOUGH**

High impact drawer slides and high weight capacity

### **EFFICIENT**

Maximizes space by being designed to fit into the contour of the partition

### **EASY TO USE**

Thumb latch, handle latch



5010

**→** 5020

### *5020*

**TOOL DRAWER** Aluminum (Requires install-kit 6427 if installing with factory rails)

 $\triangle$  48"D × 14"W × 16"H

320 lbs

(1) 1 hrs

46 lbs

Yes



### 5010

**PARTSLIDER DRAWER** Aluminum

 $\triangle$  48"D × 12"W × 6"H

4 150 lbs

(1) 0.5 hrs

(1) 30 lbs

Yes



### 5048

**TOP EDGE** Aluminum (for 5010 Partslider)

 $\triangle$  48"D × 12"W × 4"H

(1) 0.2 hrs

**5 lbs** 

Yes

### **TOUGH**

Roller bearing slides and key lock

**EFFICIENT** Stackable

**EASY TO USE** Slam latch

## FLEETLINE SMALL DRAWERS



### X51-F 9 DRAWER CABINET, **COMPACT**

Steel

 $\square$  12.5"D × 17"W × 12"H

(**( )** 0.3 hrs

🏠 26 lbs

No



### X50-B 2 DRAWER CABINET,

**COMPACT** 

Steel

 $\square$  12.5"D × 19"W × 10.5"H

20 lbs

(() 0.3 hrs

🏠 19 lbs

Yes





## X50-C

3 DRAWER CABINET, COMPACT

Steel

 $\square$  12.5"D × 19"W × 10.5"H

🍄 20 lbs

🚺 0.3 hrs

🏠 20 lbs

Yes





## CHOOSE YOUR ACCESSORIES



### 6070

**6" HOOK WITH 3" OPENING**Powder Coated Steel



🗘 1 lb







### 6072

8" SWIVEL HOOK WITH 4" OPENING Powder Coated Steel

(1) 0.2 hrs

1 lb

Yes





### Y35-B **MEDIUM BIN** Plastic

10"D × 6"W × 4.5"H







### Y35-D LARGE BIN Plastic

14"D × 8"W × 5.5"H







### 2-SLOT DEEP PAPER HOLDER Aluminum

 $\square$  3.75"D × 12.75"W × 12"H

(1) 0.2 hrs

**2** lbs

No





### 6063 5-SLOT DEEP PAPER HOLDER Aluminum

 $\square$  3.75"D × 12.75"W × 24"H

(1) 0.2 hrs

5 lbs

Yes





### 6086

SMALL BOTTLE/TANK HOLDER

Aluminum (Includes one 36" blue nylon strap)

**□** 6"W × 12"H

0.2 hrs

Yes





### 6088 LARGE BOTTLE/TANK

**HOLDER**Aluminum
(Includes two 36" blue nylon straps)

(molades two oo blac

**□**, 8"W × 24"H

0.2 hrs
2 lbs

Yes











33

## CHOOSE YOUR ACCESSORIES





*5070* 

PARTSKEEPER CARRY CASE WITH ALUMINUM HOLDER


Universal Mount

 $\square$  14"W × 17"W × 5.5"H

(1) 0.5 hrs

7 lbs

Yes



6041 LOCKING Aluminum

15"D × 15.5"W × 33"H

(1) 0.7 hrs

26 lbs

No





6126

WINDOW GRILLS, **REAR BARN DOORS** 

 $\square$  20"D × 0.2"W × 18.5"H Each Grill

(1) 0.2 hrs

🖒 5 lbs

No







6127

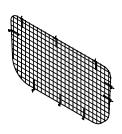
WINDOW GRILL, **REAR HATCH DOOR** 

 $\triangle$  52"D × 0.2"W × 18.5"H

(1) 0.2 hrs

**5** lbs

Mo



HAVEN'T FOUND WHAT YOU'RE LOOKING FOR?

MANY MORE ACCESSORIES AVAILABLE! Call Toll-Free at 1 (800) 565-5321 or visit us online at www.rangerdesign.com

**LEGEND** 









## CHOOSE YOUR LADDER RACK



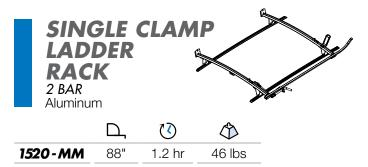


	$\Box$	<b>(</b>	$\Diamond$
1505 - MM	88"	0.8 hr	33 lbs

### STANDARD LADDER RACK 2 BAR

2 BAR Aluminum

	口	<b>U</b>	$\Diamond$
1510-MM	88"	0.9 hr	35 lbs

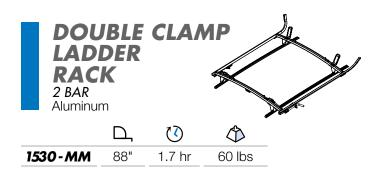




### **WEIGHT CAPACITY:**

Our ladder racks have been engineered to support 400 lbs, but vehicle roof weight ratings can vary. Consult your owner's manual for the vehicle roof weight capacity.





### **LADDER RACKS**

### **TOUGH**

Military grade aluminum extrusions. High density plastic.

### QUIET

Aerodynamic design with minimal wind noise.

### SAFE

No metal contact to ladder, leading to longer life of ladders with less chance of fiberglass splinters.









# THE PERFECT FIT FOR YOUR TOUGHEST JOBS



### **CUSTOMER SERVICE**

cs@rangerdesign.com 1 (800) 565-5321

www.rangerdesign.com

