

## Ford Transit Connect PACKAGE CATALOG



ACCELERATE YOUR BUSINESS WITH RANGER QUICKSHIP







In 1988 a small family business with passion for innovation and service began to build equipment for commercial vehicles. Now with factories in Rochester NY and Montreal Canada, and a strong network of dealers across North America, Ranger Design services all trades and the same values still drive the company today.

In our modern fast-paced world, Ranger combines old-fashioned service with state of the art technology to bring you consistent quality and strength to meet the toughest demands. This is why more Tradesmen and Fleets across the nation are turning to Ranger solutions for shelving units, storage systems, partitions and ladder racks to answer their unique needs. Contact us today and experience the Ranger difference yourself!

- The Ranger Team



**Drawer Systems** 



**Shelving** 



**Fold-Away Shelving** 



#### RANGERDESIGNPROVIDESTHEPOWEROF24-HOURSHIPPING

to get you on the road to success faster than ever! Ranger *QUICKSHIP* (a) guarantees that all Transit Connect packages ordered with the *QUICKSHIP* (a) service will ship within 24 hours if ordered before 1PM. Visit our website www.rangerquickship.com for ordering details or contact one of our Customer Service representatives at cs@rangerdesigninc.com.





**Bin Shelving** 



Ladder Racks



**Partitions** 

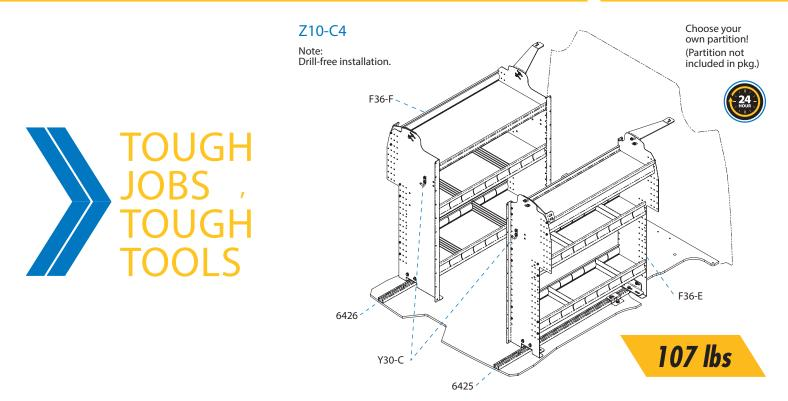




# **CONTRACTOR** Packages

#### Short Wheel Base Steel Contractor Package



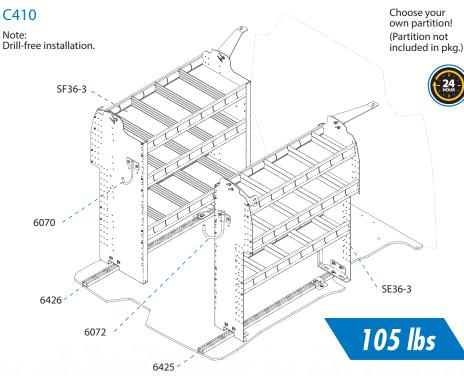


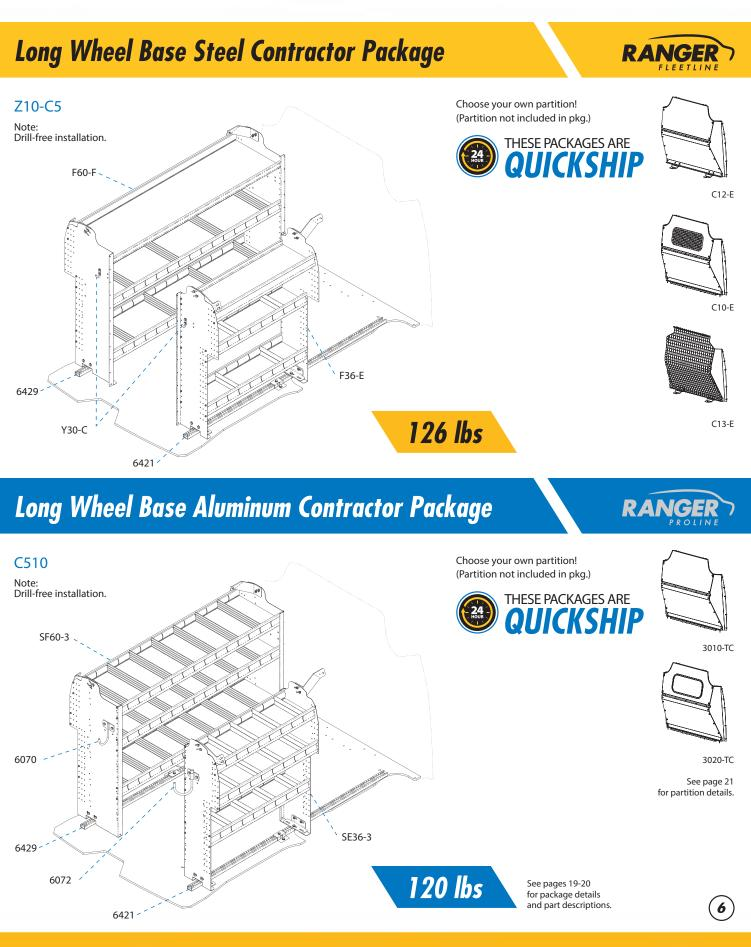
### Short Wheel Base Aluminum Contractor Package





Z10-C5 Package shown.







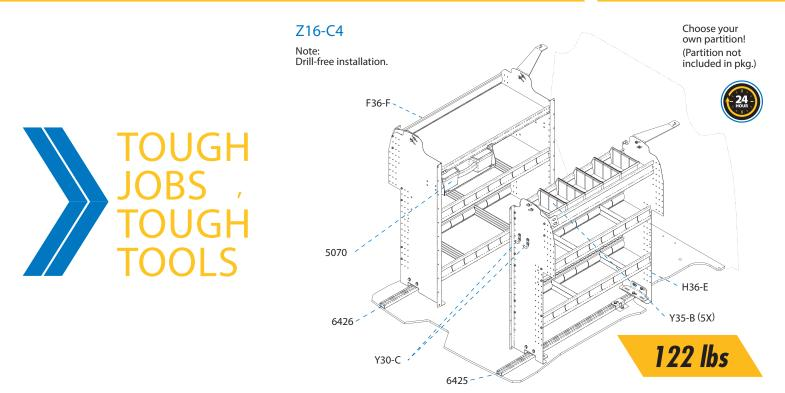


## SERVICE Packages

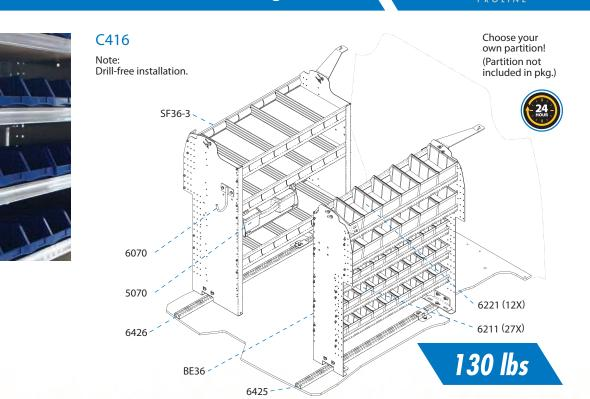
### Short Wheel Base Steel Service Package



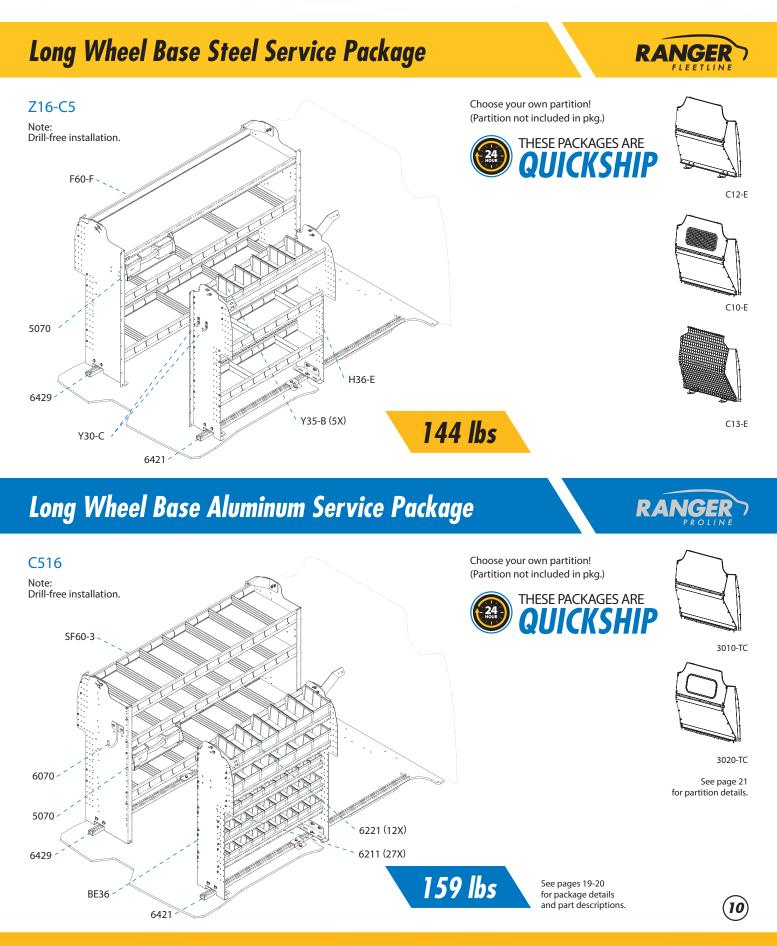
RANGER



### Short Wheel Base Aluminum Service Package









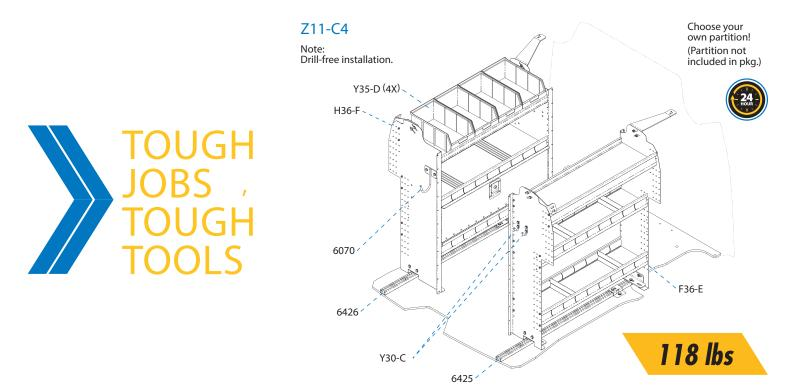
## **C511 Electrical Package Shown**



# ELECTRICAL/TELECOM Packages

### Short Wheel Base Steel Electrical Package



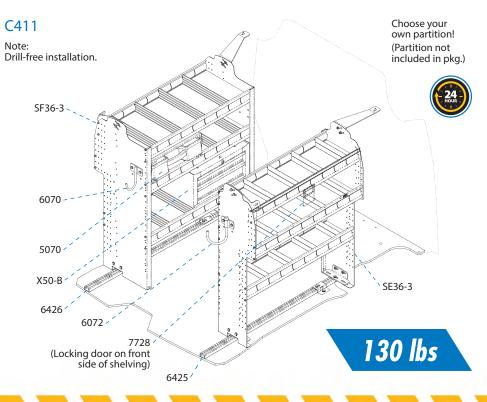


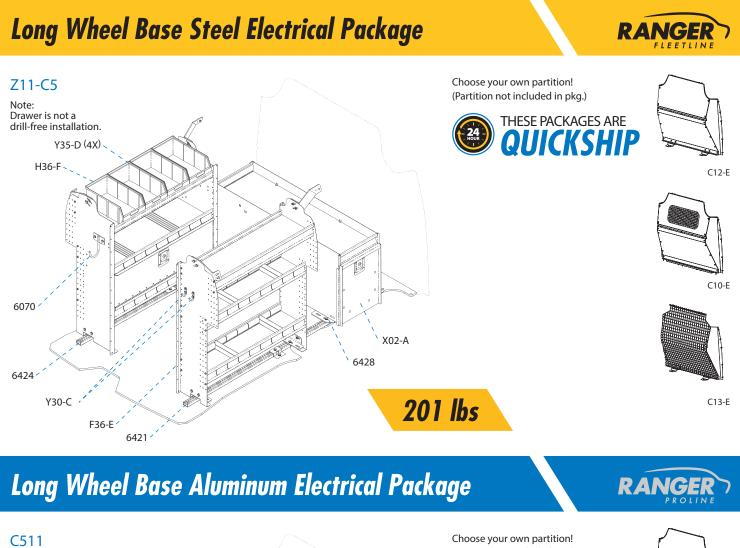
#### Short Wheel Base Aluminum Electrical Package

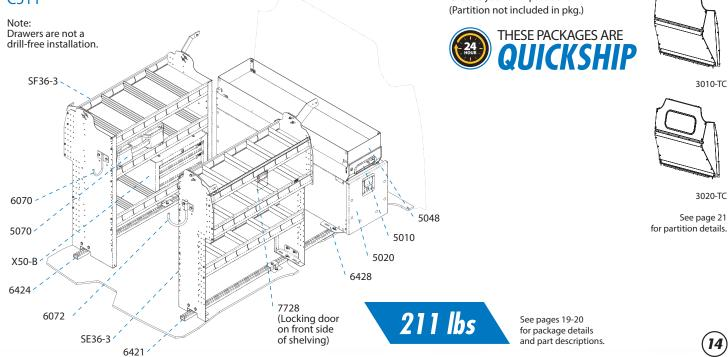




(13)







C419 Delivery Package Shown

PACKING LIST ENCLO

Ó

10

e ni

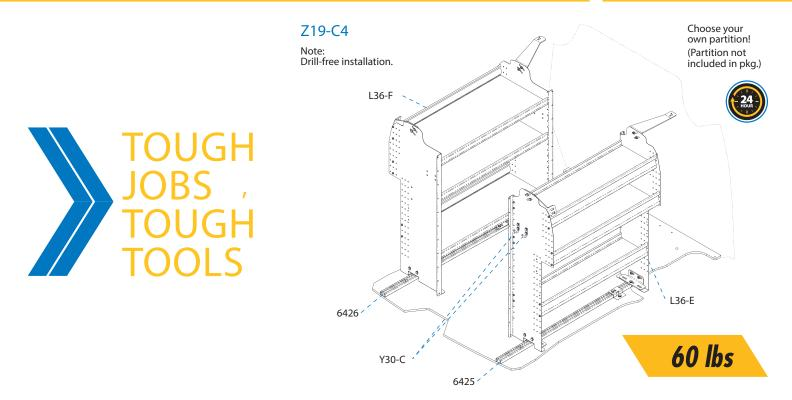
ci.



## **DELIVERY** Packages

### Short Wheel Base Steel Delivery Package





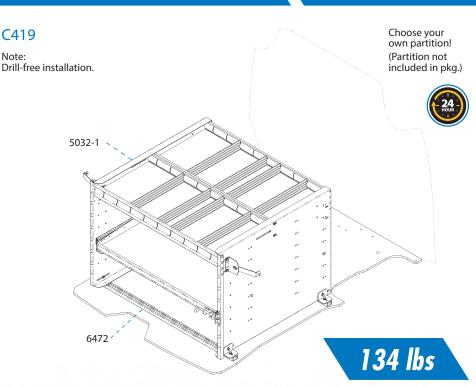
### Short Wheel Base Aluminum Delivery Package

C419

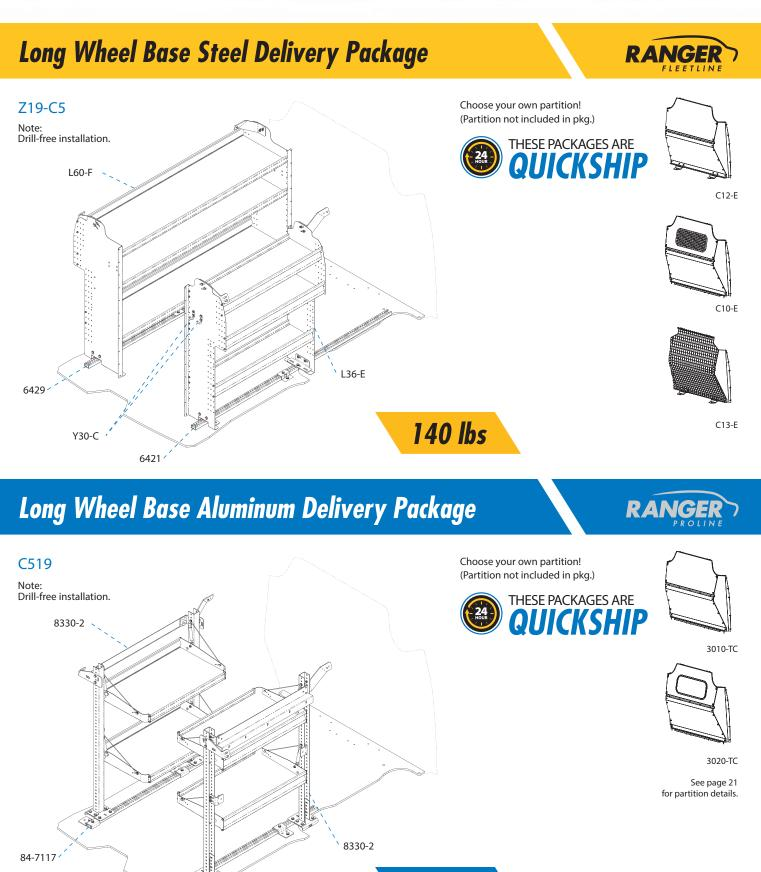
Note:







(17)



84-7118

See pages 19-20 for package details and part descriptions.

135 lbs

(18)

## **PARTS INDEX**

## **C410** P 5



Short Wheel Base Contractor Package (Aluminum)	
1 SE36-3 Contoured shelf unit, 3 shelves, 36" W x 40" H	
1 SF36-3 Contoured shelf unit, 3 shelves, 36" W x 40" H	
1 6070 6" Hook, tumbled aluminum, 3" opening	
1 6072 8" Swivel Hook, tumbled aluminum, 4" opening	
1 6426 Install Kit for SF36-3 Driver Side	
1 6425 Install Kit for SE36-3 Passenger Side	

## **C411** P 13



Short Whee	el Base Electrical Package (Aluminum)	130 lbs
1 SE36-3	Contoured shelf unit, 3 shelves, 36" W x 40" H	
1 SF36-3	Contoured shelf unit, 3 shelves, 36"W x 40" H	
1 X50-B	Compact 2-Drawer Unit, Fleetline	
1 7728	Locking door w/stainless handle, 32 7/8" W x 10 3/8	" H
1 5070	Partskeeper carry case w/holder, 14" D x 17" W x 5½" H	
1 6070	6" Hook, tumbled aluminum, 3" opening	
1 6072	8" Swivel Hook, tumbled aluminum, 4" opening	
1 6425	Install Kit for SE36-3 Passenger Side	
1 6426	Install Kit for SF36-3 Driver Side	

## **C416** P9



Sł	Short Wheel Base Service Package (Aluminum)		130 lbs
1	SF36-3	Contoured shelf unit, 3 shelves, 36" W x 40" H	
1	BE36	Contoured bin unit, 5 shelves w/bins 36" W x 40" H $$	
2	6070	6" Hook, tumbled aluminum, 3" opening	
1	5070	Partskeeper carry case w/holder, 14" D x 17" W x 5½" H	
1	6425	Install Kit for BE36 Passenger Side	
1	6426	Install Kit for SF36-3 Driver Side	

## **C419** P 17



Sł	nort Wheel	Base Delivery Package (Aluminum)	134 ll
1	5032-1	Axess Tray w/shelf and drawer, 38" D x 45" W x 30" H $$	
1	6472	Axess Tray install kit	

### **C510** P6



Long Wheel Base Contractor Package (Aluminum)		120 lbs
1 SF60-3	Contoured shelf unit, 3 shelves, 60" W x 40" H	
1 SE36-3	Contoured shelf unit, 3 shelves, 36" W x 40" H	
1 6070	6" Hook, tumbled aluminum, 3" opening	
1 6072	8" Swivel Hook, tumbled aluminum, 4" opening	
1 6421	Install Kit for SE36-3 Passenger Side	
1 6429	Install Kit for SE60-3 Driver Side	

### **C511** P 14



L	ong Wheel	Base Electrical Package (Aluminum)	211 lbs
1	SE36-3	Contoured shelf unit, 3 shelves, 36" W x 40" H	
1	SF36-3	Contoured shelf unit, 3 shelves, $36''W \times 40''H$	
1	6070	6" Hook, tumbled aluminum, 3" opening	
1	6072	8" Swivel Hook, tumbled aluminum, 4" opening	
1	X50-B	Compact 2-Drawer Unit, Fleetline	
1	7728	Locking door w/stainless handle, 32 7/8"w x 10 3/8"	h
1	5070	Partskeeper carry case w/holder, 14" D x 17" W x $5\frac{1}{2}$	"Н
1	5020	Tool drawer, 320 lbs capacity, 48"d x 14"w x 16"h	
1	5010	Partslider drawer, 150 lbs capacity, 48"d x 12"w x 6"h	ı
1	5048	Top edge, for 5010 Partslider	
1	6421	Install Kit for SE36-3 Passenger Side	
1	6424	Install Kit for SF36-3 Driver Side	

### **C516** P 10



Long Whee	el Base Service Package (Aluminum) 159 lbs
1 SF60-3	Contoured shelf unit, 3 shelves, 60" W x 40" H
1 BE36	Contoured bin unit, 5 shelves w/bins 36" W x 40" H
1 5070	Partskeeper carry case w/holder, 14" D x 17" W x 5½" H
2 6070	6" Hook, tumbled aluminum, 3" opening
1 6429	Install Kit for SF60-3 Driver Side
1 6421	Install Kit for BE36 Passenger Side

### **C519** P 18



Long Wheel	Base Delivery Package (Aluminum)	135 lbs
2 8330-2	Fold-Away shelving unit w/ 2 levels, 18" D x 37" W x 46 1/2	2" H
1 84-7117	Install Kit for Fold-Up shelving Driver Side	
1 84-7118	Install Kit for Fold-Up shelving Passenger Side	

# PARTS INDEX

## **Z10-C4** P 5



Short Whee	el Base Contractor Package (Steel) 107 ll	bs
1 F36-E	Contoured shelving unit, 1 open & 2 divided shelves, 32" W	
1 F36-F	Contoured shelving unit, 1 open & 2 divided shelves, 32"W	
2 Y30-C	Coat Hook, Chrome plated, 1" opening	
1 6426	Install Kit for F36-E Driver Side	
2 6425	Install Kit for F36-E Passenger Side	

## Z11-C4 P13



lbs

## Z10-C5 P6



Long Whee	el Base Contractor Package (Steel) 126 lbs
1 F60-F	Contoured shelving unit, 1 open & 2 divided shelves, 56" W
1 F36-E	Contoured shelving unit, 1 open & 2 divided shelves, 32" W
2 Y30-C	Coat Hook, Chrome plated, 1" opening
1 6429	Install Kit for F60-F Driver Side
2 6421	Install Kit for F36-E Passenger Side

### Z11-C5 P14



Long Whee	l Base Electrical Package (Steel)	126 lbs
1 H36-F	Contoured shelving unit, 1 bin & 2 divided shelves & door, 3	2"W
1 F36-E	Contoured shelving unit, 1 open & 2 divided shelves, 32	2"W
1 6070	6" Hook, tumbled aluminum, 3" opening	
2 Y30-C	Coat Hook, Chrome plated, 1" opening	
1 X02-A	Fleetline Tool Drawer, $13^{1}\!\!/_2$ " W X 22" H X 45 $^{\prime}\!\!/_2$ " D	
1 6424	Install Kit for H36-F Driver Side	
1 6421	Install Kit for F36-E Passenger Side	

### Z16-C4 P9



Short Whe	el Base Service Package (Steel) 122 lbs
1 F36-F	Contoured shelving unit, 1 open & 2 divided shelves, 32" W
1 H36-E	Contoured shelving unit, 1 bin & 2 divided shelves & door, 32" W
1 Y30-C	Coat Hook, Chrome plated, 1" opening
1 5070	Partskeeper carry case w/holder, 14" D x 17" W x $5\frac{1}{2}$ "H
1 6426	Install Kit for H36-E Passenger Side
1 6425	Install Kit for F36-E Driver Side

## **Z19-C4** P17



Short Wheel Base Delivery Package (Steel)		122 lbs
1 L36-E	Contoured shelving unit, 4 open shelves, 32" W	
1 L36-F	Contoured shelving unit, 4 open shelves, 32"W	
2 Y30-C	Coat Hook, Chrome plated, 1" opening	
1 6426	Install Kit for L36-F Driver Side	
1 6425	Install Kit for L36-E Passenger Side	

Z16-C5 P10



Long Whee	I Base Service Package (Steel) 144 lbs
1 F60-F	Contoured shelving unit, 1 open & 2 divided shelves, 56" W
1 H36-E	Contoured shelving unit, 1 bin $\&2$ divided shelves $\&$ door, 32" W
1 5070	Partskeeper carry case w/holder, 14" D x 17" W x 5½" H
2 Y30-C	Coat Hook, Chrome plated, 1" opening
1 6421	Install Kit for H36-E Passenger Side
1 6429	Install Kit for F60-F Driver Side

Z19-C5 P 18



Long Wheel Base Delivery Package (Steel)		
1 L60-F	Contoured shelving unit, 4 open shelves, 56" W	
1 L36-E	Contoured shelving unit, 4 open shelves, 32" W	
2 Y30-C	Coat Hook, Chrome plated, 1" opening	
1 6421	Install Kit for LE36 Passenger Side	
2 6429	Install Kit for L60-F Driver Side	

# **ADDITIONAL PRODUCTS**





Contoured Partition, Aluminum **Tempered Glass Window** 







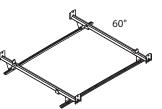




## **Choose your ladder rack!**

#### 1505-TC

Cargo Rack, Aluminum, 2 bar 🗳 : 480 lbs ():0.8 (18 lbs) : 18 lbs



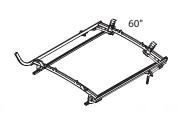
#### 1520-TC

Single Clamp Ladder Rack, Aluminum, 2 bar

(): 1.7

Ѽ : 400 lbs (): 1.2 28 lbs : 28







#### 1510-TC

Standard Ladder Rack, Aluminum, 2 bar 💭 : 400 lbs (): 0.9

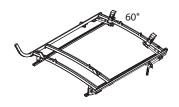
/ 18 lbs



#### 1525-TC

Combination Ladder Rack, Aluminum, 2 bar

(): 1.7 💭 : 400 lbs : 43 lbs







Double Clamp Ladder Rack, Aluminum, 2 bar Ѽ : 400 lbs

1530-TC

(1) : 36 lbs

(21)

# **ADDITIONAL PRODUCTS**

#### 5010

5070

(``): 0.5

6041

(): 0.7

6070

3" Opening

(): 0.2

6086

Partslider Drawer, Aluminum : 48" D x 12" W x 6" H 🏠 : 150 lbs ( ): 0.5 () : 30 lbs

Partskeeper carry case with

Locking Cabinet, Aluminum

: 15" D x 15½" W x 33" H

aluminum holder, Universal Mount

(1) : 7 lbs

(1) : 26 lbs

6" Hook, Powder Coated Aluminum,

🐴 : 1 lb

: 14" D x 17" W x 5½" H

#### 5020

Tool Drawer, Aluminum ☐ : 48" D x 14" W x 16" H (): 1.0 💭 : 320 lbs (1) : 46 lbs

Large Aluminum Bottle Holder

: 8" W x 24" H

(Comes with two 36" blue nylon straps)

(1) : 2 lbs

6088

(): 0.2

#### 5048

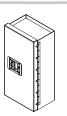
Top Edge, Aluminum, for 5010 Partslider : 48" D x 12" W x 4" H (): 0.2 () : 5 lbs

5010 5020

5048

#### 6040





#### 6061

2-Slot Paper Holder, Aluminum, Deep : 3¾" D x 12¾" W x 12" H (): 0.2 () : 2 lbs

#### 6072

8" Swivel Hook, Powder Coated Aluminum, 4" Opening (): 0.2 (1 lb







#### Y31-A

(``): 0.2

3-Slot Paper Holder, Steel, Deep : 3¾" D x 12¾" W x 16" H (): 0.2 🐴 : 9 lbs

Small Aluminum Bottle Holder

:6"W x 12"H

(Comes with a 36" blue nylon strap)

**∠``)**:1lb

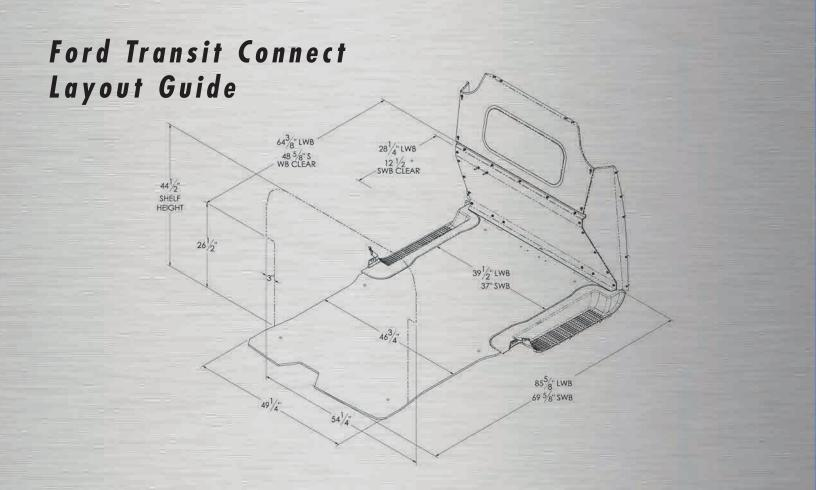
Y35-D Large Bin : 14" D x 8" W x 5½" H



#### Y35-B

Medium Bin : 10" D x 6" W x 4½" H









Customer Service cs@rangerdesigninc.com (800) 565-5321 www.rangerdesign.com info@rangerdesign.com



Your Local Dealer: